ENGINEERING www.technologystudent.com STRUCTURES

This mobile revision pdf is based on detailed work found in the STRUCTURES and FORCES section.

Tap on the green link button below to go to the complete website section



Tap the blue button to view PROPERTIES covered by this Revision PDF



V.Ryan © www.technologystudent.com 2019

STRUCTURES

1. UNDERSTANDING FRAMES

2. TRIANGULATION

3. BEAMS AND SECTIONS

4. FRAME STRUCTURES

5. HISTORY OF BRIDGES

6. MAKING AND TEST A MODEL BRIDGE

7. BRIDGE DISASTERS

8. TWO MORE FAMOUS STRUCTURES

V.Ryan © www.technologystudent.com 2020

UNDERTSANDING FRAMES

V.Ryan © www.technologystudent.com 2020

Many structures are based on a frame. Two examples are shown below. We use frames every day, for example, a stool is a frame on which we sit.

Buildings are based on frames and this is why they can be built very high.

Everywhere we look in towns and cities we see examples of structures based on frames

Tap the image for more information



Tap the blue button for the next STRUCTURES page.





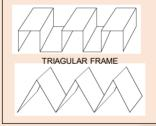
UNDERSTANDING FRAMES

/.Ryan © www.technologystudent.com 2020

Below are two examples of frames that you can make from card or even paper. Make both and then, press down lightly with one hand. You will probably find that they can take some pressure from above, but the triangular frame is the strongest.

Tap the image for more information

SQAURE FRAME



Tap the blue button for the next STRUCTURES page.





UNDERSTANDING FRAMES

/.Ryan © www.technologystudent.com 2020

Glue a piece of card on the top and bottom of the frame. This will make the frame even more 'rigid'. To test the strength of each frame, place a book on the top and if it survives place more books on top. The triangulated frame should be the strongest

Tap the images for more information





WHAT IS TRIANGULATION?

/.Ryan © www.technologystudent.com 2020

Folding a simple art straw into a triangular shape and then attempting to break it, gives us some idea of the strength of **triangulation**. This is why this 'shape' is

popular for building structures, from large to small, permanent to temporary.

A triangular form is one of the strongest shapes known to man. It is not surprising then, that 'triangulation' is used in the

construction of buildings and structures.

Tap the image for more information



Tap the blue button for the next STRUCTURES page.





TRIANGULATION THE EIFFEL TOWER

V.Ryan © www.technologystudent.com 2020


The Eiffel Tower is one of the most famous structures in the world. It was named after Alexandre Eiffel whose team of engineers designed it. It cost £260,000 to build in 1889. It displays the strength of TRIANGULATION.

Tap the image for more information

Tap the blue button for the next STRUCTURES page.







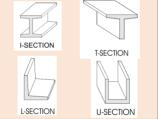


BEAMS AND SECTIONS

/.Ryan © www.technologystudent.com 2020

Beams are used to 'span' distances, such as the distance between two walls. How well the beam works, depends the material it is made from and its shape. In some buildings you can easily see the steel girders, that hold the roof up. These are made from different 'sections' or shapes and some are named below.

Tap the images for more information




Tap the blue button for the next STRUCTURES page.

STRENGTH

V.Ryan © www.technologystudent.com 2020

If you use metals or plastics, as part of a practical project, a knowledge of the shape or 'section' of lengths of metals is important. The diagrams below show examples of solid lengths and also tubes. Sections are important when building structures.

Tap the image for more information





INTRODUCTION TO STRUCTURES

V.Ryan © www.technologystudent.com 2020

When walking through a town / city, we inevitably pass by a variety of structures. These range from homes and houses, to high rise buildings, stadiums, railway stations and many more. There are five main forms of structural frames: Plain Frame, Structural Frame, Space Frame. Monocoque and Semi-Monocoque

Tap the image for more general information



Tap the blue button for the next STRUCTURES page.





PLANE FRAME STRUCTURES

V.Ryan © www.technologystudent.com 2020

These are structures created in two dimensions. An example is seen opposite. This is a flat wooden frame, holding bricks in position, whilst the cement dries. This is a typical construction technique. Once the brick work is set in position, the plain frame structure can be removed, leaving the brick arch firmly and permanently in place.

Tap the image for more information



Tap the blue button for the next STRUCTURES page.



STRUCTURAL FRAMES

/.Ryan © www.technologystudent.com 2020

These are three dimensional structures, often composed of girders, beams and columns. They are characterised by having columns to hold up sections of the structure. The steel structure of a stadium may have many anchor points to the ground. The roof of many sporting stadiums, are held in position, by this type of structure (see below)

Tap the image for more information



Tap the blue button for the next STRUCTURES page.





WHAT IS A SPACE FRAME STRUCTURE?

V.Ryan © www.technologystudent.com 2020

A space frame structure is three dimensional, based on an interlocking geometrical pattern. It is lightweight and capable of taking high loads (heavy weights) and withstanding structural stress. They span large areas and are often built up from triangulated or hexagonal elements, forming a matrix. Tensile and compressive forces are spread / distributed, throughout the matrix.

Tap the image for more information



Tap the blue button for the next STRUCTURES page.





MONOCOQUE STRUCTURES

.Ryan © www.technologystudent.com 2020

A 'monocoque' structure does not rely on a frame for strength / structural integrity. It relies on the outer skin / shell, to counter stresses and loads. For example, the carbon fibre reinforced bodywork, of a modern Formula One racing car, is an example of this type of structure. The bodywork is one piece and does not

require internal strengthening, through the

inclusion of a frame. The monocoque increases the safety of the car, as it is less likely to break apart in the event of a crash.

Tap the image for more information



Tap the blue button for the next STRUCTURES page.





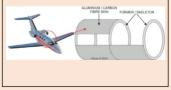
SEMI-MONOCOQUE STRUCTURES

V.Ryan © www.technologystudent.com 2020

Modern passenger jets are referred to as monocoques, although they rely on both the skin / shell and the formers, which form a skeleton. This type of structure is more accurately referred to as a **semimonocoque**.

A plane is an excellent example of this type of structure.

Tap the image for more information





WOOD BEAM BRIDGES

V.Ryan © www.technologystudent.com 2020



V.Rvan © www.technologvstudent.com 2020

Tap the blue button for the next STRUCTURES page.



WOOD FRAME BRIDGES

/.Ryan © www.technologystudent.com 2020

Wood frames are stronger than the simple beam bridge and weigh less. In the early days of bridges, they were made from wood grown locally. Today these types of bridges are still popular. The term 'triangulation' is used to describe the use of triangles, arranged together to form a frame.



Tap the blue button for the next STRUCTURES page.



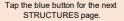


THE STONE SLAB BRIDGE

/.Ryan © www.technologystudent.com 2020

This is a stone beam bridge. A slab of stone is laid across a stream. The stone slabs are selected for their shape/form. They must be flat and also wide enough for one or two people to pass over the gap. Sometimes the stone needs to be shaped a little, by the use of a stone chisel. Even the best stone slabs may need some shaping.

Tap the image for more information







THE STONE ARCH BRIDGE

Ryan © www.technologystudent.com 2020

The Arch Bridge is very common. They were built with stone before iron and stee bridges were introduced. A good example is seen in the picture below. The Romans used arch bridges throughout Europe and many of them are still standing today, as they are very strong.

Tap the image for more information



Tap the blue button for the next STRUCTURES page.







THE MOSTAR BRIDGE



Tap the blue button for the next STRUCTURES page.





STONE ARCH BRIDGES

V.Ryan © www.technologystudent.com 2020

Tap the image for more information


THE LANDWASSER VIADUCT



Tap the blue button for the next STRUCTURES page.







Tap the blue button for the next STRUCTURES page.





MODERN STEEL BRIDGES

Ryan © www.technologystudent.com 2020

Tap the images for more information STEEL GIRDER BRIDGE



SUSPENSION BRIDGE



Tap the blue button for the next STRUCTURES page.





MODERN STEEL BRIDGES

Ryan © www.technologystudent.com 2020

Tap the images for more information CANTILEVER BRIDGE



CABLE STAY BRIDGE



Tap the blue button for the next STRUCTURES page.



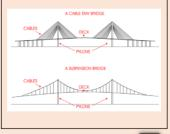


SUSPENSION AND CABLE STAY BRIDGES

V.Ryan © www.technologystudent.com 2020

The difference between a Suspension Bridge and a Cable Stay bridge is in the way the 'deck' of each bridge is held in position (see below)

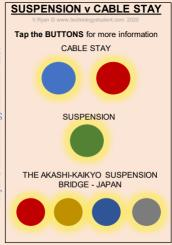
Tap the images for more information



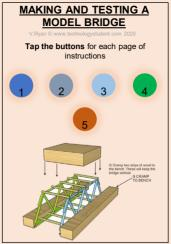
Tap the blue button for the next STRUCTURES page.














BRIDGE DISASTERS

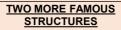
/.Ryan © www.technologystudent.com 2020

Tap the images for more information

THE TAY BRIDGE DISASTER







V.Ryan © www.technologystudent.com 2020

Tap the images for more information





THE EMPIRE STATE BUILDING



