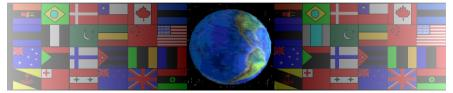
### EILEEN GRAY

V.Ryan © 2000 - 2012

On behalf of The World Association of Technology Teachers

# W.A.T.T.



World Association of Technology Teachers

This exercise can be printed and used by teachers and students. It is recommended that you view the website (www.technologystudent.com) before attempting the design sheet.

THESE MATERIALS CAN BE PRINTED AND USED BY TEACHERS AND STUDENTS. THEY MUST NOT BE EDITED IN ANY WAY OR PLACED ON ANY OTHER MEDIA INCLUDING WEB SITES AND INTRANETS. NOT FOR COMMERCIAL USE. THIS WORK IS PROTECTED BY COPYRIGHT LAW. IT IS ILLEGAL TO DISPLAY THIS WORK ON ANY WEBSITE/MEDIA STORAGE OTHER THAN www.technologystudent.com



Rvan © 2012 World Association of Technology Teachers

HELPFUL LINKS http://www.technologystudent.com/prddes1/egray1.html http://www.technologystudent.com/prddes1/gray2.html

## 1. Complete the passage about Eileen Gray, by adding the missing key words / phrases in the correct places. The key words / phrases are listed below the paragraph.

Eileen Gray was a modernist designer, born in \_\_\_\_\_, Ireland in \_\_\_\_. She was an artist, \_\_\_\_\_ and architect. She spent her early years training in London, but spent most of her time in \_\_\_\_\_. Very few women worked in design during the early twentieth century, as this profession was male dominated.


Her work has always been held in high regard by her fellow designers. Her designs were originally for \_\_\_\_\_\_ clients. However, it is only in recent years that her work has been celebrated by a wider audience. Since the \_\_\_\_\_, her designs have been manufactured on a larger scale and for a wider audience.

Her work can be regarded as both \_\_\_\_\_\_. Much of her work was at the leading edge of the \_\_\_\_\_\_ movement and was influenced in particular by the Art Deco design movement.

1878MODERNISTINTERIOR DESIGNERFRANCEWEALTHYENNISCORTHYFUNCTIONAL AND ARTISTIC1970's

2. What type of chair was the Transat Chair of 1925 - 1930 based on?

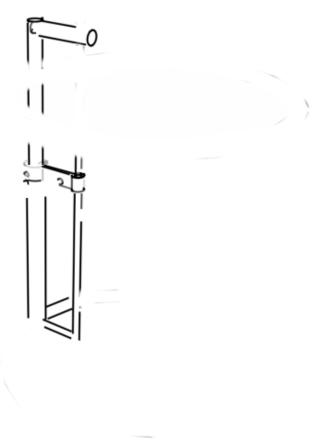
3. Add the front view of the Bibendum Chair to the orthographic drawing below. Add the dimensions.



#### 4. Complete the sketch of the E1027 table

#### HELPFUL LINKS

http://www.technologystudent.com/prddes1/egray1.html http://www.technologystudent.com/prddes1/gray2.html



#### V.Ryan © 2012 World Association of Technology Teachers

4. Name the materials used to manufacture the E1027 table and describe the finish applied to each one.

5. Eileen Gray designed the table with her sister in mind. What was the purpose of the table?

6. Explain / describe the way the height of the table can be adjusted.

7. Which of Eileen Gray's designs is your favourite? Why?

NAME:

WHY?